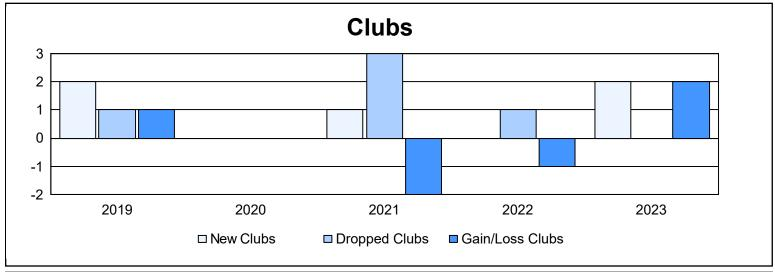
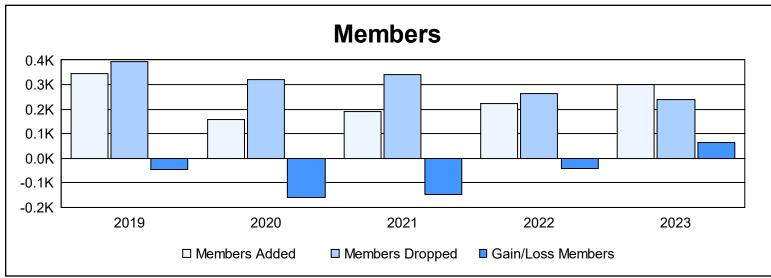
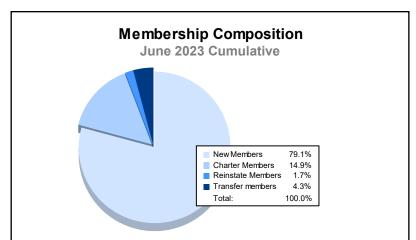
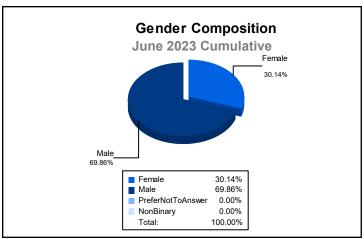
District 108 A As of June 2023 Cumulative

Year	New Clubs	Dropped Clubs	Gain/ Loss Clubs	New Members	Charter Members	Reinstate Members	Transfer Members	Total Member Added	Total Members Dropped	Gain/ Loss Members
2018-2019	2	1	1	231	66	24	24	345	393	-48
2019-2020	0	0	0	139	2	6	11	158	319	-161
2020-2021	1	3	-2	133	19	21	19	192	341	-149
2021-2022	0	1	-1	191	3	3	27	224	265	-41
2022-2023	2	0	2	239	45	5	13	302	239	63
Average	1	1	0	187	27	12	19	244	311	-67









MBR0065 Page 2 of 2 5/10/2024 0:27:19PM